


Welcome home the beauty of glass.





Home begins at the door.

By choosing a Therma-Tru door system with decorative glass, you can create a beautiful, durable entrance that makes a statement – one that says you have high standards for style, quality and craftsmanship. Our wide array of glass designs, from simple to intricate, reflect the home design trends and homeowner desires of today and tomorrow.

With Therma-Tru glass, you can expect the quality and trust that can only come from the Therma-Tru brand. More building professionals put their trust in Therma-Tru, a preferred brand among builders and remodelers,* because of its outstanding beauty, performance and durability. Entryways come to life with Therma-Tru glass and provide beauty and craftsmanship you can't find anywhere else.

And doors come to life with Therma-Tru. glass.



- Numerous glass colors, textures, shapes and caming options complement any Therma-Tru door, and provide flexibility to match any homeowner's personal style.
- Our glass designs are researched in the market to ensure they are highly rated in consumer preference.
- We have decades of experience and technical know-how in creating quality glass designs that deliver optimal performance.
- Therma-Tru decorative glass is handcrafted and built with all glass bevels for premium quality.
- Backed by a limited lifetime warranty when installed in a fiberglass door system to help ensure peace of mind should any issue arise during or after installation.**
- All clear and Low-E glass panels are tempered to help provide added safety.

Inside, Top Left: Classic-Craft Oak Collection, Provincial Glass, Door – CC97, Sidelites – CC2040SL, Transom – CC420T Inside, Top Right: Lucerna Glass

Inside, Bottom: Savannah Glass

^{*}Brand Use Studies, 2012 *Builder* and 2010 *Remodeling* magazines. **For complete details on our warranty, see your Therma-Tru representative or visit www.thermatru.com. Cover, Top: Classic-Craft Rustic Collection, Lucerna Glass, Door – CCR20022, Sidelites – CCR3412SL Cover, Bottom Left: Arden Glass Cover, Bottom Right: Classic-Craft Rustic Collection, Augustine Glass, Doors – CCR804037 Inside. Top Left: Classic-Craft Qak Collection, Provincial Glass. Door – CCQ7. Sidelites – CC2040SI



Classic-Craft Premium Entryways

Thanks to more than 13 exclusive decorative glass families and multiple sidelite and transom configurations, you'll find the ideal style to enhance any home when you select a Classic-Craft premium entryway. High-end glass produces intricate, truly distinctive designs that showcase and bring life to your entryway.

Beautiful in every way.



Standard Glass

Classic-Craft Premium Glass

- Classic-Craft glass is more than 10% wider,* welcoming • more light into the home and creating a distinctive entryway.
- Species-specific and grained fiberglass lite frames are made with the same material as the door to seamlessly blend with the rest of the entryway.
- All Classic-Craft clear glass options are Low-E, providing • long-term energy efficiency.
- All privacy and decorative glass options feature triple-pane • construction that help reduce outside noise while increasing energy efficiency.
- Any Therma-Tru glass added to a Classic-Craft entryway is covered by the same outstanding limited lifetime warranty.**
- All Classic-Craft sidelites are manufactured with glass that is flush-glazed. This process integrates the glass during the manufacturing process, eliminating the need for a separate lite frame and providing a superior performance seal. Flush-glazed glass features clean lines and eliminates the need for screw plugs.



Shown with black nickel carning.



Classic-Craft Canvas Collection, Hazelton Glass, Door – CCV914, Sidelites – CCV914SL, Transom – HART

Hazelton

Inspired by traditional Arts and Crafts design, Hazelton uses 1 medium amber artique glass, 2 iridescent seeded glass, 3 clear bevels, 4 pale amber rough rolled glass and caming to create a welcoming warmth.

Caming Options



Glass Privacy Rating

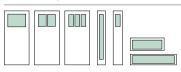
-			
	7		
		_	Opaque

Available Door Collections



Glass Shapes

Clear



Note: Glass privacy ratings may be more or less than indicated, based on glass design and size of glass. Glass designs may differ from depiction due to handcrafting and size of glass. See your Therma-Tru representative or visit www.thermatru.com for details on glass privacy ratings and designs.



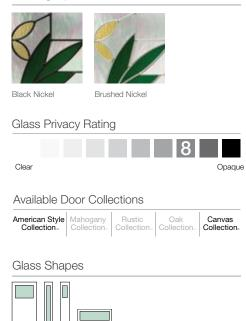


Classic-Craft Canvas Collection, Savannah Glass, Door – CCV913, Sidelites – CCV913SL, Dentil Shelf

Savannah

Southern-inspired charm meets handcrafted elegance in this decorative glass. Savannah brings 1 iridescent waterglass and 2 emerald green artique glass together with 3 pale amber rough rolled glass and caming for a spectacular leaf motif.

Caming Options





Shown with black nickel carning.




Classic-Craft American Style Collection, Villager Glass, Door – CCA232, Sidelites – CCA3402SL, Transom – VGRT, Dentil Shelf

Villager

Villager beautifully interprets the Craftsman chevron design with 1 bronze waterglass, 2 seeded glass, 3 clear bevels, 4 gray artique glass and caming. Artistically authentic in every detail.

Caming Options



Glass Privacy Rating

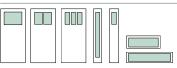


Available Door Collections



Glass Shapes

Clear



Note: Glass privacy ratings may be more or less than indicated, based on glass design and size of glass. Glass designs may differ from depiction due to handcrafting and size of glass. See your Therma-Tru representative or visit www.thermatru.com for details on glass privacy ratings and designs.





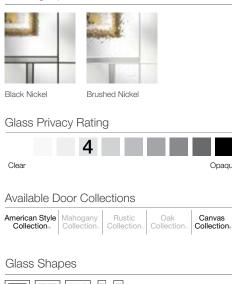
Classic-Craft American Style Collection, Homeward Glass, Door – CCA211, Sidelites – CCA3401SL, Transom – HWRT, Dentil Shelf

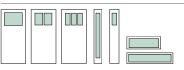
Homeward_{IM}

The balanced Mission-style pattern of Homeward invites light to cascade through its distinctive 1 clear bevels, 2 seeded glass and 3 gray artique glass. An ideal complement for a transitional home design.

Opaque

Caming Options









Classic-Craft Mahogany Collection, Arcadia Glass, Door – CCM709, Sidelites – CCM3309SL

Arcadia

With its timeless petal design, Arcadia combines (1) gray baroque glass, (2) seeded glass, (3) clear curved bevels and caming for a distinctive display that evokes a simpler time.



Note: Glass privacy ratings may be more or less than indicated, based on glass design and size of glass. Glass designs may differ from depiction due to handcrafting and size of glass. See your Therma-Tru representative or visit www.thermatru.com for details on glass privacy ratings and designs.

Arcadia,





Classic-Craft Rustic Collection, Augustine Glass, Door – CCR04037, Sidelites – CCR3400XNSL

Augustine.

Augustine's swirl leaf design adds that touch of elegance. Made of round wrought iron and 1 granite glass for the ultimate in privacy, Augustine pays homage to classic English styling.

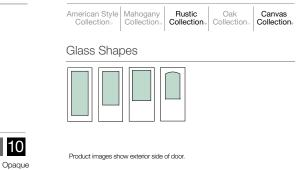
Caming Options



Wrought Iron

Glass Privacy Rating

Available Door Collections



Clear





Classic-Craft Rustic Collection, Camino Glass, Door – CCR04046R

Shown with wrought iron.

Camino_®

Named for the Spanish word meaning "path," Camino graces entryways with a sturdy gate-like quality. Chinchilla glass surrounded by beautiful square wrought iron makes this a stunning design.

Caming Options Available Door Collections Image: Shapes American Style Collection. Collecti

Note: Glass privacy ratings may be more or less than indicated, based on glass design and size of glass. Glass designs may differ from depiction due to handcrafting and size of glass. See your Therma-Tru representative or visit www.thermatru.com for details on glass privacy ratings and designs.





Classic-Craft Canvas Collection, Ashurst Glass, Door – CCV455, Sidelites – CCV105SL, Transom – ASET

Ashurst_m

Ashurst recalls the familiar feel of American-crafted sophistication. (1) Clear bevels, (2) double waterglass and caming come together to provide modest privacy with a traditional vibe.



Shown with black nickel carning.

Clear





Classic-Craft Mahogany Collection, Bella Glass, Door – CCM895B, Sidelites – CCM8004BSL

Bella

As its name suggests, Bella's design is delicate and appealing, bringing together 1 clear bevels, 2 clear baroque 3 rainglass, 4 seeded glass, 5 bronze waterglass or granite glass and caming.

Caming Options





Bronze Waterglass / Gr Black Nickel Bla

Glass Privacy Rating

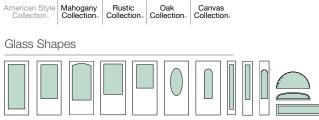


Granite Glass / Bronze Waterglass / Black Nickel Brushed Nickel



Opaque

Available Door Collections



Note: Glass privacy ratings may be more or less than indicated, based on glass design and size of glass. Glass designs may differ from depiction due to handcrafting and size of glass. See your Therma-Tru representative or visit www.thermatru.com for details on glass privacy ratings and designs. Bella,





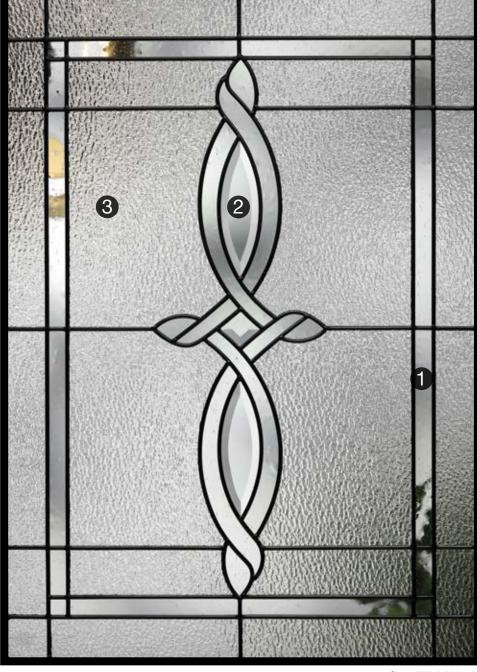
Classic-Craft Oak Collection, Provincial Glass, Door – CC97, Sidelites – CC2040SL, Transom – CC420T

Shown with black nickel caming.

Provincial

A unique diamond-based motif features 1 double waterglass, 2 clear bevels and caming surrounded by a (3) gray baroque glass border. Provincial captivates with stunning clarity.







Classic-Craft Mahogany Collection, Longford Glass, Door – CCM703, Sidelites – CCM3303SL, Transom – LFET

Longford

Longford

The traditional design of Longford integrates a hint of a Celtic knot with **1** seeded glass, **2** clear bevels, **3** granite glass and caming. A timeless design ideal for entries where modest privacy is desired.



Note: Glass privacy ratings may be more or less than indicated, based on glass design and size of glass. Glass designs may differ from depiction due to handcrafting and size of glass. See your Therma-Tru representative or visit www.thermatru.com for details on glass privacy ratings and designs.





Classic-Craft Oak Collection, Cambridge Glass, Door – CC106, Sidelites – CC2044SL

Cambridge

Ornate and enchanting, Cambridge exhibits a traditional 19[°] century-inspired elegance with modest privacy using 1 crystalline glue chip glass, 2 clear curved bevels, 3 double waterglass and caming.

Opaque

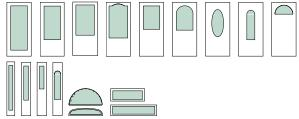


Clear




Available Door Collections





Shown with brushed nickel carning.





Classic-Craft Rustic Collection, Lucerna Glass, Door – CCR20022, Sidelites – CCR3412SL

NEW Lucerna

Named for the beauty of light it reflects, Lucerna glass presents an elegant, updated fleur-de-lis pattern in a spectrum of new 1 curved, 2 diamond and 3 rectangular bevels surrounded by new smooth, swirling 4 barn wood and heavily textured 5 diamond border glass.



Note: Glass privacy ratings may be more or less than indicated, based on glass design and size of glass. Glass designs may differ from depiction due to handcrafting and size of glass. See your Therma-Tru representative or visit www.thermatru.com for details on glass privacy ratings and designs.



Fiber-Classic_® and Smooth-Star_® Entry Doors

Therma-Tru_{*} Fiber-Classic and Smooth-Star doors offer a variety of decorative glass options designed to meet any taste. This selection is inspired by various home and architectural styles, from Victorian to contemporary. And whether you need greater efficiency or privacy, there's an option to suit you.

Great style for any home.

- 17 decorative glass designs offer a look that matches any home and homeowner's style.
 - Standard 22" glass width invites light into the home for a more brilliant interior.
 - Low-E glass is available for clear glass, providing exceptional energy efficiency.
 - A wide variety of glass that meets ENERGY STAR[®] requirements is available.



Triple-Pane Construction

All triple-pane decorative and privacy glass panels are enclosed between tempered glass, offering superior quality and thermal performance.

19





Fiber-Classic Mahogany Collection, Keystone Glass, Door – FCM36, Sidelites – FIM618SL

Keystone_m

Shown with brass carning.

Reminiscent of the Victorian age, Keystone uses 1 swirled gray baroque glass, 2 clear curved bevels and caming to create an exquisite, time-honored design with historical significance.



Note: Glass privacy ratings may be more or less than indicated, based on glass design and size of glass. Glass designs may differ from depiction due to handcrafting and size of glass. See your Therma-Tru representative or visit www.thermatru.com for details on glass privacy ratings and designs.






Fiber-Classic Mahogany Collection, Blackstone Glass, Door – FCM110, Sidelites – FIM610SL, Transom – BSRT

Blackstone®

Traditional English design meets 1 clear curved bevels, 2 rainglass and caming to create the distinctive styling of Blackstone. Entries get the best of both privacy and simple refinement.



Shown with brushed nickel caming.





Smooth-Star, Crystalline Glass, Door – S916, Sidelites – S916SL

Crystalline_m

This time-honored design features geometric styling brought to life with **1** glue chip glass, **2** glue chip bevels, **3** clear bevels and carning. Offering modest privacy, Crystalline is a shining example of traditional decorative glass with lasting beauty.



Note: Glass privacy ratings may be more or less than indicated, based on glass design and size of glass. Glass designs may differ from depiction due to handcrafting and size of glass. See your Therma-Tru representative or visit www.thermatru.com for details on glass privacy ratings and designs.



Shown with brushed nickel carning.



Fiber-Classic Mahogany Collection, Brookside Glass, Door – FIM603, Sidelites – FIM603SL

Brookside

Reminiscent of a welcoming sunrise, the arched design of Brookside features beautiful brushed nickel caming, plus 1 double waterglass, 2 rain waterglass, 3 sea green artique glass,
4 clear glass and 5 clear bevels.







Shown with black nickel carning

Sedona

23


Fiber-Classic Oak Collection, Sedona Glass, Door – FC100, Sidelites – FC100SL

Sedona

Art meets glass in Sedona where Arts and Crafts simplicity is designed with 1 slump glass, 2 clear bevels, 3 clear artique glass and caming. Sedona Art glass featuring ruby red granite glass is also available with black nickel caming.



Note: Glass privacy ratings may be more or less than indicated, based on glass design and size of glass. Glass designs may differ from depiction due to handcrafting and size of glass. See your Therma-Tru representative or visit www.thermatru.com for details on glass privacy ratings and designs.





Fiber-Classic Oak Collection, Salinas Glass, Door – FC115, Sidelites – FC113SL

Salinas®

1 Oceana glass and wrought iron come together to create a cheerful entry glass design that offers the ultimate in privacy with yesterday's charm.



Shown with wrought iron.

Salinas



Fiber-Classic Oak Collection, Element Glass, Door – FC756, Sidelites – FC756LSL, FC756RSL, Transom – EMRT

Element

Shown with black nickel carning.

2

Clean lines and contemporary styling make Element the ideal choice for entries with a modern aesthetic. Modest privacy is achieved with the 1 red and 2 white wispy glass surrounded by black nickel caming.

1



Note: Glass privacy ratings may be more or less than indicated, based on glass design and size of glass. Glass designs may differ from depiction due to handcrafting and size of glass. See your Therma-Tru representative or visit www.thermatru.com for details on glass privacy ratings and designs.





Fiber-Classic Mahogany Collection, Maple Park Glass, Door – FCM900, Sidelites – FIM613SL

Maple Park®

With hints of Mission style and the American Southwest, Maple Park provides a sophisticated appearance with ① waterglass, ② clear bevels, ③ granite glass and caming. The curved design adds unique appeal.



27





Fiber-Classic Oak Collection, Avonlea Glass, Door – FC785, Sidelites – FC758SL, Transom – AVRT

Avonlea®

Shown with black nickel carning.

The dainty leaf design seemingly grows upward in this elegant glass design. Light pours through Avonlea's (1) clear baroque glass and (2) bronze waterglass surrounded by black nickel caming.



Note: Glass privacy ratings may be more or less than indicated, based on glass design and size of glass. Glass designs may differ from depiction due to handcrafting and size of glass. See your Therma-Tru representative or visit www.thermatru.com for details on glass privacy ratings and designs.






Fiber-Classic Oak Collection, Saratoga Glass, Door – FC909, Sidelites – FC905SL

Saratoga

Saratoga evokes a certain urban sophistication while offering modest privacy with its 1 clear bevels, 2 diamond glass, 3 reed glass and caming. The geometric pattern bridges both modern and traditional designs.





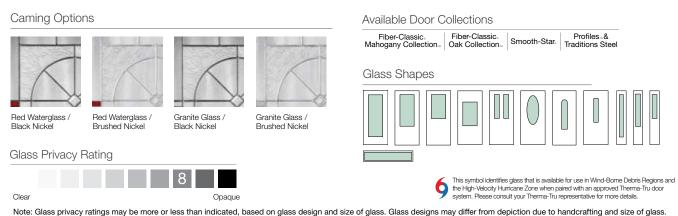


Smooth-Star, Arden Glass, Door – S701R, Sidelites – S9021RSL

NEW Arden

Shown with red waterglass and black nickel carning.

Reminiscent of historic leaded glass with modern sensibilities, Arden... glass features an architectural pattern of new smooth, wavy 1 frosted delta glass, lightly textured 2 chinchilla glass and elegant 3 diamond bevels with flexible options to customize accent glass textures and caming.



Note: Glass privacy ratings may be more or less than indicated, based on glass design and size of glass. Glass designs may differ from depiction due to handcrafting and size of glass See your Therma-Tru representative or visit www.thermatru.com for details on glass privacy ratings and designs.

29

Arden...

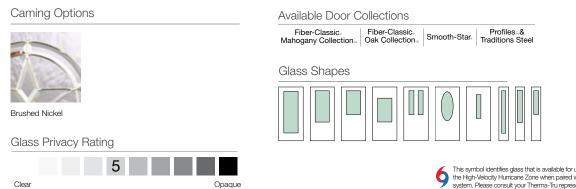




Smooth-Star, Texas Star Glass, Door – S6073, Sidelites – S6073SL

Texas Star


Beautifully crafted with 1 clear bevels, 2 curved bevels, 3 clear waterglass, 4 granite glass, 5 glue chip glass and brushed nickel caming, there's no mistaking the inspiration for this recognizable design. Strong, independent and all-American.



30

Shown with brushed nickel carning.

This symbol identifies glass that is available for use in Wind-Borne Debris Regions and the High-Velocity Hurricane Zone when paired with an approved Therma-Tru door system. Please consult your Therma-Tru representative for more details.





Fiber-Classic Oak Collection, Wellesley Glass, Door – FC125, Sidelites – FC104SL

Wellesley



Simple yet charming, Wellesley's Victorian-inspired design uses 1 clear baroque glass, 2 clear bevels, 3 waterglass, 4 granite glass and caming to add beauty to any entry.



Note: Glass privacy ratings may be more or less than indicated, based on glass design and size of glass. Glass designs may differ from depiction due to handcrafting and size of glass. See your Therma-Tru representative or visit www.thermatru.com for details on glass privacy ratings and designs.

Wellesley...







Fiber-Classic Oak Collection, Concorde Glass, Door – FC912, Sidelites – FC912SL

Concorde

There's just something friendly about Concorde's cheery four-leaf design. 1 Glue chip glass, 2 clear curved bevels, 3 clear glass and caming make up its Old World charm.



Shown with black nickel carning.





Fiber-Classic Oak Collection, Kensington Glass, Door – FC148, Sidelites – FC148SL

Kensington_m

Kensington speaks European elegance while offering modest privacy with its 1 clear bevels, 2 glue chip glass, 3 granite glass and caming.



Note: Glass privacy ratings may be more or less than indicated, based on glass design and size of glass. Glass designs may differ from depiction due to handcrafting and size of glass. See your Therma-Tru representative or visit www.thermatru.com for details on glass privacy ratings and designs.





Fiber-Classic Oak Collection, Crystal Diamonds Glass, Door – FC757, Sidelites – FC757SL

Crystal Diamonds...

Perfect for the place where friends and families meet. And with its 1 glue chip glass, 2 clear bevels and brass caming, Crystal Diamonds provides privacy with a welcoming touch.



Shown with brass carning.





Smooth-Star, Frosted Images Glass, Door – S206E, Sidelite – S289ESL

Frosted Images.

Delicate and ornate, Frosted Images offers a high privacy rating with an elegant aesthetic achieved with the simplicity of 1 white-frosted glass.



Privacy Glass

Elegant designs with higher opacities.

All Therma-Tru[®] entry door collections and sidelites can be fitted with our four elegant privacy glass designs. Each of them enhances a home with privacy, peace of mind and the beauty of textured glass while still allowing natural light to brighten the interior.

- Varying opacity levels range from 8-10.
- ENERGY STAR[®] qualified options provide excellent energy efficiency.



Chord Glass

A vertical flowing pattern reminiscent of waves on the water.

Glass Privacy Rating





Rainglass

An elegantly fashioned glass, featuring ripples of cascading water.

Glass Privacy Rating



- All privacy glass options are triple-pane, providing added security, thermal efficiency and reduced sound transmission.
- Triple-pane construction also allows for an easy-to-clean surface.
- All privacy glass is covered by Therma-Tru's limited lifetime warranty* when installed in a fiberglass door system.



Chinchilla Glass

A free-flowing configuration, presenting quiet lines and curves.

Glass Privacy Rating



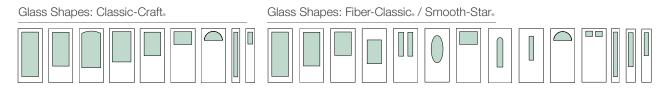


Granite Glass

A course grained arrangement with surface detail over the entirety of glass.

Glass Privacy Rating





Note: Glass privacy ratings may be more or less than indicated, based on glass design and size of glass. Glass designs may differ from depiction due to handcrafting and size of glass. See your Therma-Tru representative or visit www.thermatru.com for details on glass privacy ratings and designs. This symbol identifies glass that is available for use in Wind-Borne Debris Regions and the High-Velocity Hurricane Zone when paired with an approved Therma-Tru door system. Please consult your Therma-Tru representative for more details.

For complete details on our warranty and ENERGY STAR qualified products, see your Therma-Tru representative or visit www.thermatru.com.

Impact-Rated Glass

Therma-Tru's Impact-rated glass meets coastal region codes and regulations,* offering excellent protection in extreme weather conditions while providing added security.

- Used for products in coastal applications, Therma-Tru measures the resistance of the glass to flying debris by firing a 2" x 4" wood stud at a speed of 34 mph to help prevent damage inside the home from severe weather.
- Available for clear, privacy and 13 decorative glass options.
- Impact Lip-Lite frame is constructed of aluminum for superior durability.
- Special laminated glass construction helps protect the interior of the home.
- Tested to meet code requirements in coastal areas, including Florida, Texas and the Carolinas.*
- Designed to withstand wind forces up to 195 mph (DP-65) for coastal applications and security when paired with an approved Therma-Tru Impact-rated door.** Able to withstand wind forces up to 167 mph (DP-50) in a Therma-Tru non-Impact-rated door.

Internal Blinds

Internal blind options provide an elegant, hassle-free way to control light and privacy while seamlessly blending in with the door's style.

- Enclosed between two pieces of tempered glass for enhanced safety and performance.
- With no dangling cords, this is a kid- and pet-friendly choice.
- Tilt open and close, and raise and lower, for desired privacy level.
- Blinds remain dust free, and glass is easier to clean than traditional blinds.
- Available for grained or smooth-surface doors.

*Must be installed as part of a Therma-Tru door system in compliance with a Therma-Tru Impact-rated product approval. Visit www.thermatru.com for product approvals. Follow weather and news reports in order to assess severe weather situations and obey local authorities' shelter and evacuation orders. No product guarantees safety for persons or property, nor makes any premises hurricane- or impact-proof.

**Impact and structural performance of a single Therma-Tru fiberglass door with multi-point locking system.



Therma-Tru. **Lip-Lite Frame** Therma-Tru Impact Lip-Lite frame features an attractive scrolled profile with a screw

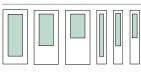
channel cover.

Other Industrial Type Frames The width of most industrial type frames limits your choice of locksets, and they have

industrial looking profiles.

- Glass and door configurations are available for use in High Velocity Hurricane Zone (HVHZ) and Wind-Borne Debris Regions.
- Available for Fiber-Classic, Smooth-Star, and Steel doors.

Glass Shapes



This symbol identifies glass that is available for use in Wind-Borne Debris Regions and the High-Velocity Hurricane Zone when paired with an approved Therma-Tru door system. Please consult your Therma-Tru representative for more details.



Glass Shapes





Grilles Between Glass



Removable Wood Grilles



External Lite Dividers



Fixed Grilles



Contemporary



Grilles and External Lite Dividers Enhancing beauty with decorative appeal.

Add decorative elements with external grilles, grilles thermally sealed between glass and external lite dividers, creating visual interest that enhances the beauty of any home. All grille types come available in traditional, Craftsman or Prairie styles to complement any home's architectural detailing.



Grilles Between Glass (GBG) Options: Contoured Grilles Elat Grilles

Grilles Between Glass

- Smooth profile keeps glass easy to clean, with no obstructions.
- Housed inside two panes of tempered glass.
- Configurable with standard clear glass or energy-efficient Low-E glass.
- Choose from contoured or flat grilles.

Removable Wood Grilles

- Easily removable for cleaning.
- Traditional look that can match other exterior windows.
- Wood grilles can be stained or painted to complement home décor.
- Configurable with standard clear glass or energy-efficient Low-E glass.

External Lite Dividers

- Adds a stylish appeal to entry and patio doors.
- Available in a variety of Craftsman-style designs.
- Configurable with standard clear glass or energy-efficient Low-E glass.

Fixed Grilles

- Traditional look that can match other exterior windows.
- Can be stained or painted to complement home décor.
- Configurable with standard clear glass or energy-efficient Low-E glass.
- Molded as part of the lite frame.

Additional Products

- Contemporary glass with brass-plated grids sealed between glass.
- Bevelline... glass with designs that create the look of fine-cut facet crystal.

Bevelline

Energy Efficiency:

In any region or climate, energy efficiency is key. More than 94% of Therma-Tru_® products are ENERGY STAR[®] qualified and National Fenestration Rating Council (NFRC) certified^{*}, helping save money on energy costs.

- Most Therma-Tru decorative glass features triple-pane construction, creating an exceptional thermal and acoustical barrier.
- Factory-coated Low-E glass, available as an option for clear glass, delivers exceptional energy efficiency.


Flush-Glazed Glass:

Glass built directly into the door during the manufacturing process eliminates the need for a lite frame and provides a high-performance weather seal.

- All Classic-Craft, sidelites are manufactured with flush-glazed glass.
- Select Classic-Craft, Fiber-Classic. and Smooth-Star. doors have flush-glazed glass options.
- Flush-glazed glass features clean lines and eliminates the need for screw plugs.

*

In cold weather, Low-E glass reduces the loss of heat by reflecting the heat back inside the home.



In warm weather, Low-E glass reflects the sun's rays off of the glass, keeping the interior of the home cool.



Features frameless design.

Quality Testing:

We put our glass through multiple rigorous tests to help guarantee it will live up to even the toughest quality and performance expectations.

Slam Test: Glass-fitted door is opened and closed repeatedly. Our slam tests are performed to commercial standards, which are stricter than what is required for residential use, to help ensure the durability and performance of the glass and door.

Frost Point Test: We expose our glass to weather-like conditions to help prevent moisture and condensation from getting trapped inside the glass to help preserve the beauty and quality of the glass.

Limited Lifetime Warranty:

We place a lot of emphasis on achieving the highest level of customer satisfaction. That's why Therma-Tru_® fiberglass door systems carry a limited lifetime warranty.* Should any issues arise during or after installation, we'll address them in a professional, timely manner.



6'8" Doorglass and Sidelites

														\bigcirc	
Glass Size	25" x 66"	25" x 51"	25" x 51"	10" x 51"	10" x 51"	25" x 42"	25" x 42"	25" x 42"	25" x 48"	25" x 42"	25" x 42"	25" x 35"	25" x 37"	15" x 38"	
Hazelton															
Savannah															
Villager															
Homeward															
Arcadia	▼◆▲●	▼▲●	•	•	•	•▲						▼▲●		▼▲	
Augustine.	••	•				••	* •	••							
Camino										•	•				
Ashurst	**	▼●	•	•	•	••						•		•	
Bella	▼◆▲●	▼▲●	•			••						▼▲●		▼▲	
Provincial	*A•	A •				•▲						A •			
Longford	**	V •	•	•	•	••						▼●		•	
Cambridge	*A•	A •				•▲						A •			
Lucerna	▼◆▲	V	•			•						▼▲		▼▲	
Privacy Glass	▼◆▲●	▼▲●	•			••						▼▲●			
Low-E Glass	* * *	VAO	▼	•	•	••						▼▲●		V A	

8'0" Doorglass and Sidelites

								$\left(\right)$			
Glass Size	25" x 66"	25" x 51"	25" x 51"	25" x 51"	25" x 51"	31" x 51"	25" x 37"	15- ³ /4" x 56- ¹ /2"	26" x 18"	8" x 45"	8" x 80"
Hazelton									-		
Savannah									-		
Villager											
Homeward									-		
Arcadia	▼▲●	•	•		A •						▼◆▲●
Augustine.	•	••	••	••	•						
Camino						•	•				
Ashurst	V •	••	••	••	•						▼♦●
Bella	▼▲●	••			A •						▼◆▲●
Provincial	A •	••			A •						*A•
Longford	V •	••			•						▼♦●
Cambridge	A •	••			A •						*A•
Lucerna	▼▲	•	•	•							▼◆▲
Privacy Glass	▼▲●	••	••	••	A •				-		
Low-E Glass	*	••	••	••	A •						

26" x 18"	10" x 42"	25" x 12"	10" x 8"	8" x 66"	8" x 45"	8" x 35"	8" x 41"	8" x 18"
	▼▲			* * A •	V			
	•			**	•		•	
 				▼◆▲●	•			
				*A•				
	•			**	•		•	
				•▲●				
	▼▲			▼◆▲	V A	▼▲		
								
	▼▲				▼▲			

Key

- American Style Collection...
- ▼ Mahogany Collection...
- Rustic Collection ...
- ▲ Oak Collection...
- Canvas Collection.

Please consult your Therma-Tru. representative for complete glass shape, size, caming and door style options.

Transoms

	\square								
Glass Size	12" x 36" x 12"	14" x 36" x 14"	12" x 36" x 12"	14" x 36" x 14"	12" x 36" x 12"	14" x 36" x 14"	36"	12"	14"
Hazelton									
Savannah									
Villager									
Homeward									
Arcadia	▼▲	▼▲	▼▲●	▼▲●	▼▲●	▼▲●	▼▲●		
Augustine.									
Camino _®									
Ashurst	•	•		▼●	▼●		▼●		
Bella	▼▲	V	VA 0	VA 0	▼▲●	▼▲●			
Provincial			A 0	A •	A •	A	A •		
Longford	•	•	▼●	▼●	▼●	▼●	▼●		
Cambridge			A 0	A •	A •	A	A •		
Lucerna	V A	▼▲	▼▲●	V A0	VAO	▼▲●	▼▲●		
Privacy Glass									
Low-E Glass	*A•	VA0	*	VA •				•	•

6'8" Doorglass and Sidelites

								\bigcirc	0					
Glass Size	22" x 64"	22" x 47"	22" x 36"	22" x 36"	20" x 36"	8" x 36"	8" x 36"	16" x 40"	20" x 56"	21" x 15"	8" x 42"	8" x 36"	22" x 10"	
Keystone	▼▲*♪	▼▲*♪	▼▲*♪	*		*		▼▲*♪				▲*	A *)	
Blackstone_	▼▲*♪	▼▲*	▼▲*♪	*		*		▼▲*♪			▼▲*	▲*		
Crystalline	▼▲*♪	▼▲*	▼▲*♪	*	*)	*					▼▲*♪	*	A *)	
Brookside										▼*				
Sedona	▼▲*♪	▼▲*♪	▼▲*♪	*		*				▼*	▼▲*♪	▲*		
Salinas	▼▲*♪	▼▲*♪	▼▲*♪	*	*)	▲ *)					▼▲*♪	▲*		
Element	▼▲*♪													
Maple Park.	▼▲*♪	▼▲*♪	▼▲*♪	*		▲ *)				▼*	▼▲*♪	▲*		
Avonlea	▼▲*♪	▼▲*♪	▼▲*♪	*		▲ *)		▼▲★♪			▼▲*♪	▲*		
Saratoga	▼▲*♪	▼▲*♪	▼▲*♪	*		▲ *)				▼*	▼▲*♪	▲*		
Arden	▼▲*♪	▼▲*♪	▼▲*♪	*		▲ *)		▼▲*♪			▼▲*♪	▲*		
Texas Star	▼▲*♪	▼▲*♪	▼▲*♪	*		*		▼▲*♪				▲*		
Wellesley	▼▲*♪	▼▲*♪	▼▲*♪	*		*		▼▲*♪			▼▲*♪	▲*		
Concorde	▼▲*♪	▼▲*♪	▼▲*♪	*	*)	*	•	▼▲*♪	*)		▼▲*♪	▲*	▲ *)	
Kensington	▼▲*♪	▼▲*	▼▲*♪	*		*		▼▲*♪			▼▲*♪	*		
Crystal Diamonds	▼▲*♪	▼▲*♪	▼▲*♪	*		*	•	▼▲*♪	*)		▼▲*	▲*	A *)	
Frosted Images.	▼▲*♪	▼▲*♪	▼▲*♪	*	*)	*	•	▼▲*♪	•			*	▲ *)	
Privacy Glass	▼▲*♪	▼▲*♪	▼▲*♪	*		*		▼▲*♪		▼*	▼▲*♪	▲*	A *)	
Contemporary					*)	*)						*	*)	
Bevelline	▼▲		▼▲											

8'0" Doorglass and Sidelites

Glass Size	22" x 80"	22" x 64"	22" x 47"	22" x 47"	21" x 15"	8" x 36"	8" x 80"	7" x 64"	8" x 47"
Keystone		▲*	▼▲	▲*		▲*		▼▲*	▼▲*
Blackstone	▼▲*	▲*	▼▲	▲*		▲*	▼▲*	▼▲*	▼▲*
Crystalline	▼▲*	▲*	▼▲	▲*		*	▼▲*	▼▲*	▼▲*
Brookside					*		*		
Sedona	▼▲	▲*	▼▲	▲*	*	▲*	▼▲*	▼▲*	▼▲*
Salinas	▼▲*	▲*	▼▲	▲*		▲*	▼▲*	▼▲*	▼▲*
Element		▲*						▼▲*	
Maple Park.		▲*	▼▲	▲*	*	▲*		▼▲*	▼▲*
Avonlea		▲*	▼▲	▲*		▲*		▼▲*	▼▲*
Saratoga		▲*	▼▲	▲*	*	▲*	▼▲*	▼▲*	▼▲*
Arden		▲*	▼▲	▲*		▲*		▼▲*	▼▲*
Texas Star		▲*	▼▲			▲*		▼▲*	▼▲*
Wellesley	▼▲*	▲*	▼▲	▲*		*	▼▲*	▼▲*	▼▲*
Concorde	▼▲*	▲*	▼▲	▲*			▼▲*	▼▲*	▼▲*
Kensington		▲*	▼▲	▲*		▲*		▼▲*	▼▲*
Crystal Diamonds.		▲*	▼▲	▲*		▲*		▼▲*	▼▲*
Frosted Images.	▼▲*	▲*	▼▲	▲*		▲*	▼▲*	▼▲*	
Privacy Glass	▼▲*	▲*	▼▲	▲*	*	▲*	▼▲*	▼▲*	▼▲*
Contemporary									
Bevelline								▼▲	

8" x 6"	7" x 64"	8" x 47"	8" x 36"	8" x 36"	8" x 44"	8" x 6"
	▼▲*)	▼▲*	▼▲*♪		▼▲*)	
	▼▲*♪	▼▲*	▼▲*♪			
▼▲*♪	▼▲*♪	▼▲*♪	▼▲*♪	•	▼▲*♪	•
	▼*					
	▼▲*♪	▼▲*♪	▼▲*♪			
	▼▲*♪	▼▲*♪	▼▲*♪			
	▼▲*♪					
	▼▲*♪	▼▲*♪	▼▲*♪			
	▼▲*♪	▼▲*♪	▼▲*♪			
	▼▲*♪	▼▲*	▼▲*♪			
				*)	▼▲★♪	
		VA*) VA *				
				*)	▼▲★♪	
		*		*)		
▼▲*♪	▼▲*)	▼▲*	▼▲*)			•
	*)		*)			
			▼▲			

Key

- ▼ Fiber-Classic_® Mahogany Collection...
- ▲ Fiber-Classic. Oak Collection...
- Smooth-Star₀
- Profiles... & Traditions Steel

Please consult your Therma-Tru. representative for complete glass shape, size, caming and door style options.

Transoms

	\square								
Glass Size	12" x 36" x 12"	14" x 36" x 14"	12" x 36" x 12"	14" x 36" x 14"	12" x 36" x 12"	14" x 36" x 14"	36"	12"	14"
Keystone	▼▲*♪	▼▲*♪	▼▲*♪	▼▲*♪	▼▲*♪	▼ ▲*	▼▲*♪	▼▲*♪	▼▲*♪
Blackstone	▼▲*♪	▼▲*♪			▼▲*♪				
Crystalline	▼▲*♪	▼▲*♪	▼▲*♪	▼▲*♪	▼▲*♪	▼▲*♪	▼▲*♪	▼▲*♪	▼▲*♪
Brookside									
Sedona			▼▲*♪	▼▲★♪	▼▲*♪	▼▲*♪			
Salinas					▼▲*♪				
Element					▼▲*♪				
Maple Park.					▼▲★♪	▼▲★♪			
Avonlea					▼▲★♪	•			
Saratoga					▼▲*♪	▼▲*	▼▲★♪		
Arden						▼▲*♪			
Texas Star									
Wellesley	▼▲*♪	▼▲*♪			▼▲*♪		▼▲★♪		
Concorde	▼▲*♪	▼▲*♪			▼▲*♪	▼▲★♪			
Kensington					▼▲★♪	▼▲*♪			
Crystal Diamonds									
Frosted Images.									
Privacy Glass									
Contemporary									
Bevelline									

Inspirational Designs

 With various glass colors, textures, shapes and caming options – designed with varying home styles in mind – Therma-Tru's glass portfolio helps create a stunning look to enhance any entryway.

Engineering Expertise

- We have decades of experience and technical know-how in creating seamless glass and high-performing door systems.
- Rigorous testing and evaluation helps ensure the glass and complete door system meet our high quality and performance standards.
- We back our glass with a limited lifetime warranty* when installed in a fiberglass door system.

Market Knowledge

- Our continual market research uncovers glass styles that meet the building needs of our customers, and the look and performance expectations of the homeowner.
- Our glass designs are highly rated in consumer preference and expand your ability to sell more glass in the market to satisfy customer needs.
- Therma-Tru is constantly working to understand changing building regulations and code compliance to provide products that meet or exceed industry standards.

Portfolio Breadth

- Our 30 decorative glass designs, and four privacy glass options, complement various home styles and homeowner desires.
- Grilles and external lite dividers can complement the windows and architectural style of a home.
- Internal blinds provide privacy without hassles or safety concerns.
- Low-E glass offers outstanding energy efficiency, and 94% of Therma-Tru glass is ENERGY STAR[®] qualified.

*For complete details on our warranty and ENERGY STAR® qualified products, see your Therma-Tru representative or visit www.thermatru.com.

Note: Colors may vary from an actual application due to fluctuations in staining or the printing process of this brochure. Glass privacy ratings may be more or less than indicated, based on glass design and size of glass. Glass designs may differ from depiction due to handcrafting and size of glass. See your Therma-Tru representative or visit www.thermatru.com for details.



www.thermatru.com

1-800-THERMA-TRU (843-7628) 1750 Indian Wood Circle Maumee, OH 43537



© 2013 Therma-Tru Corp. All rights reserved. THERMA-TRU and the Therma-Tru Logo are trademarks of Therma-Tru Corp. Registered trademarks are registered in the U.S. and may be registered in other countries. Therma-Tru Corp. is an operating company of Fortune Brands Home & Security, Inc. All trademarks are property of their respective owners. ENERGY STAR[®] is a government program that helps consumers protect the environment through superior energy efficiency and is a registered trademark of the U.S. Department of Energy and the U.S. Environmental Protection Agency. Part #MAFGLASS13 MTZT / REV JAN 2013